









Product & 01, Oct. Pricing Manual 2013



WITH MARK





RATE PKG.

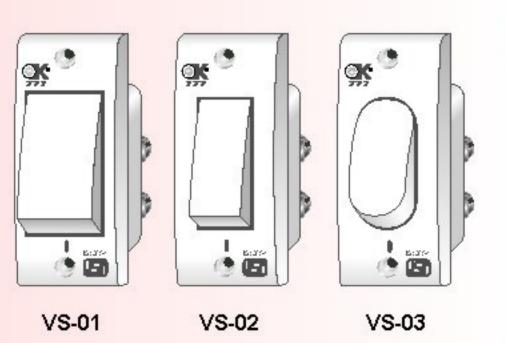
20

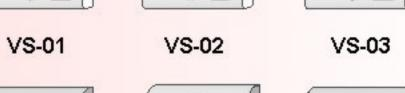
20

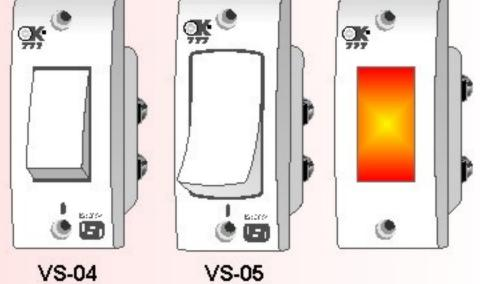
20

20

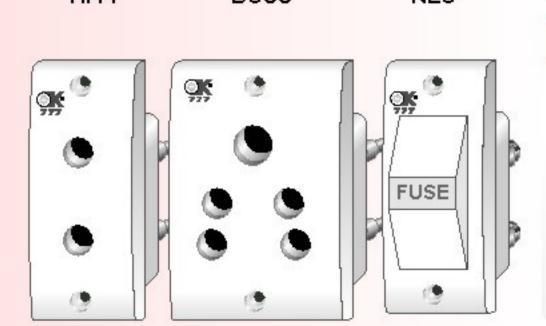


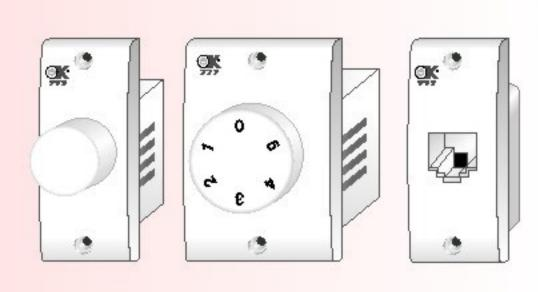


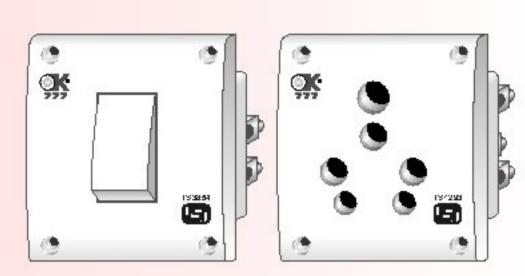




OK 🔮 gķ 🧐 **9 9** 😇 . HI-FI BOSS NEO







0



HELLO H. BELL

PC

DESCRIPTION RATE PKG. CODE

6A. SWITCHES VENTA

101	1-WAY SWITCH		13.10	20
102	2-WAY SWITCH	(57)	17.80	20
103	BELL PUSH		15.00	20
104	INDICATOR		16.00	20

6A. SWITCHES VENTA

1000	1-WAY SWITCH 2-WAY SWITCH	<u> </u>	13.10 17.80	20 20
	BELL PUSH		15.00	20
8(INDICATOR		16.00	20

6A. SWITCHES HELLO

109	1-WAY SWITCH		13.10	20
110	2-WAY SWITCH	(57)	17.80	20
111	BELL PUSH	_	15.00	20
112	INDICATOR		16.00	20

SOCKET & FUSE VENTA/HELLO

113	6A. 2 PIN SOCKET	13.10	20
114	6A. 5 PIN SOCKET	25.50	10
115	6A. 2-IN-1 SOCKET	26.50	10
116	10A. KIT KAT FUSE	26.50	10
117	16A. KIT KAT FUSE	31.00	10

DIMMER / JACK VENTA/HELLO

118	300W DIMMER (SWITCH)	75.00	10
119	400W DIMMER (SOCKET)	90.00	10
120	FULL ROTARY STEP (SW.)	130.00	15
121	FULL ROTARY STEP(SOC.)	140.00	10
122	TEL. JACK (Switch Type)	26.00	20
	T.V. SOCKET	12.50	20

16A. SW. & SOC. VENTA/HELLO

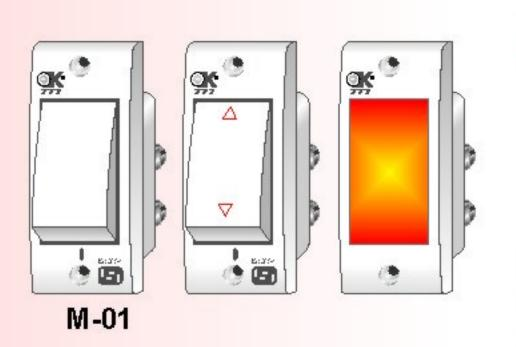
124	16A. 1-WAY SWITCH	—	45.00	10
125	16A. 2-WAY SWITCH		53.00	10
126	6&16A. MULTI		52.00	10
	SOCKET			

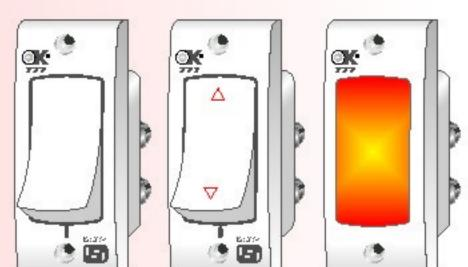
16A. COMB/5-IN-1 VENTA/HELLO

The said				
127	SWITCH SOCKET	(5) 91	3.00	5
	COMBINED			
128	SWITCH SOCKET	12	1.00	5
				•
	COMBINED (WITH BO)	()		
129	5-IN-ONE	114	4.00	5
130	5-IN-ONE (WITH BOX)	163	2.00	5
.00	· • (w//// 20//)	10.		•

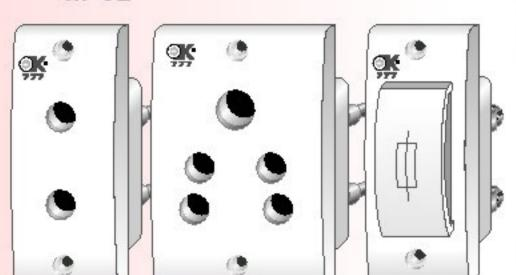
BED SWITCH

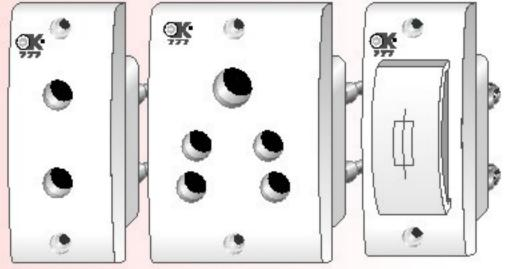
1			
131	BED SWITCH (HI-FI)	12.80	20
132	BED SWITCH (PC)	13.80	20
133	HANGING BELL PUSH	14.40	20

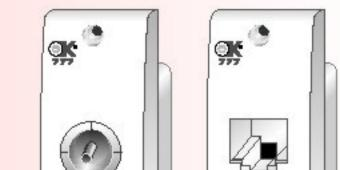


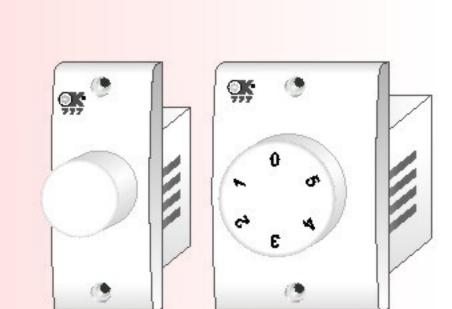


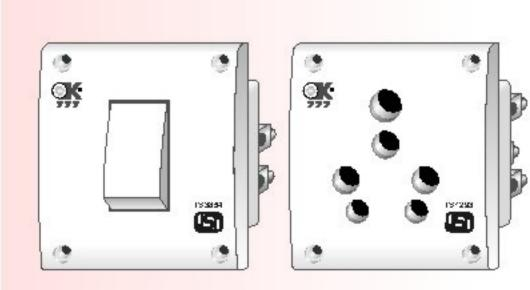
M-02

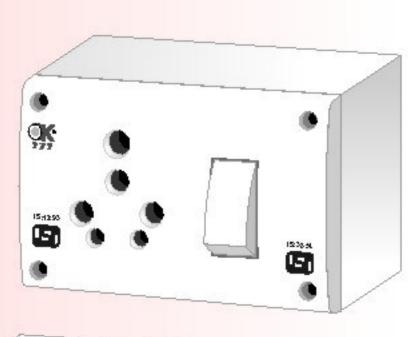


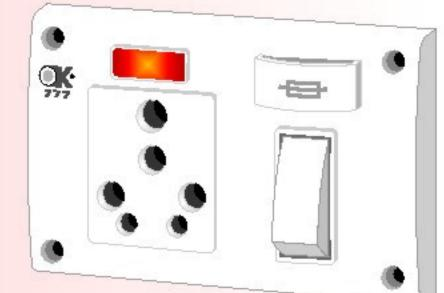












CODE DESCRIPTION

20
20
20
20

6A.SWITCH MAESTRO M-01

6A.SWITCH MAESTRO M-02

138	1-WAY SWITCH		14.50
139	2-WAY SWITCH		20.00
140	BELL PUSH	روحت	17.20
141	INDICATOR		20.00

0	6A. SOCKETS / FUSES

	142	2 PIN SOCKET	14.50	20
þ	143	5 PIN SOCKET	29.00	10
	144	10A. KIT KAT FUSE	31.00	10
þ				

T.V. SOCKET & TEL. JACK

T.V / CABLE SOCKET TEL JACK. (2-LINE)	24.00 27.50	0.00

DIMMER / REGULATOR

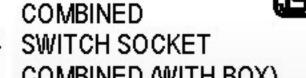
147	300W DIMMER (SWITCH)	94.00	10
148	400W DIMMER (SOCKET)	102.00	10
149	FULL ROTARY STEP (SW.)	162.00	15
150	FULL ROTARY STEP (SOC.)	170.00	10

16A. SWITCH & SOCKET

)	151 152	16A. 1-WAY SWITCH 6&16A. MULTI SOCKET	52.00 59.00		
	102	OG TOA. INIOETT SCORET	55.00	10	
)					

6&16A. S.S. COMBINED

153	SWITCH SOCKET
	COMBINED
154	SWITCH SOCKET
	COMPINED MUTU DA







155	5-IN-1	132.00	5
156	5-IN-1 WITH BOX	159.00	5




SERIES

SWITCHES & ACCESSORIES








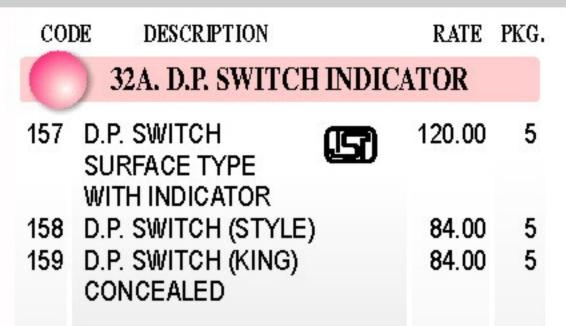












M.C.B	(B Series)	(C Series)	
160 6-32A. MCI 161 40A. MCB : 162 63A. MCB :		109.00 126.00 154.00	

-	M.C.B	(B Series)	(C Series)	
163	6-32A. MCB SPN	185.00	234.00	6
164	40A. MCB SPN	224.00	277.00	6
165	63A. MCB SPN	260.00	358.00	6
166	6-32A. MCB DP	212.00	258.00	6
167	40A. MCB DP	246.00	299.00	6
168	63A. MCB DP	282.00	360.00	6
			(53)	

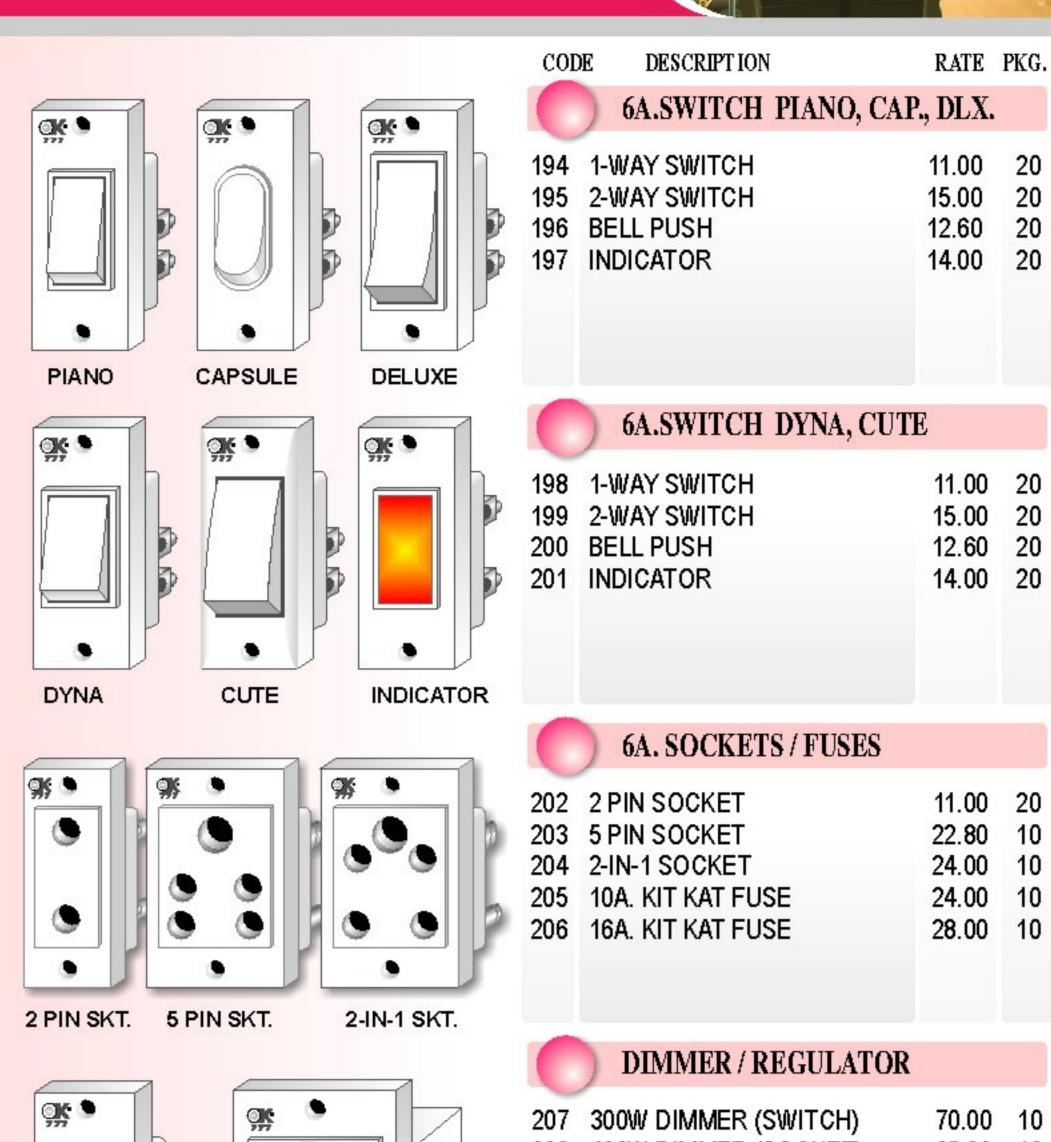
M.C.B	(C Series)	
-32A. MCB TP	445.00	4
OA. MCB TP	528.00	4
3A. MCB TP	588.00	4
	(57)	
	M.C.B F-32A. MCB TP FOA. MCB TP FOA. MCB TP	OA. MCB TP 528.00 S3A. MCB TP 588.00

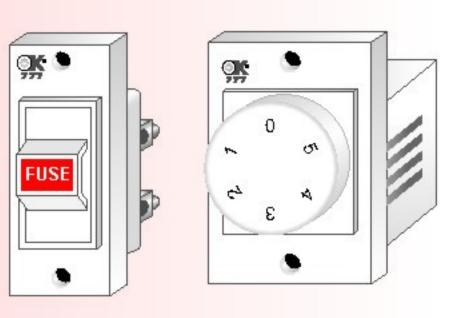
M.C.B		(C Series)	
6-32A. MCB TPN	(5)	614.00	3
40A. MCB TPN		680.00	3
63A. MCB TPN	(5)	766.00	3
6-32A. MCB FP		614.00	3
40A. MCB FP		680.00	3
63A. MCB FP		766.00	3
	M.C.B 6-32A. MCB TPN 40A. MCB TPN 63A. MCB TPN 6-32A. MCB FP 40A. MCB FP 63A. MCB FP	6-32A. MCB TPN 40A. MCB TPN 63A. MCB TPN 6-32A. MCB FP 40A. MCB FP	6-32A. MCB TPN

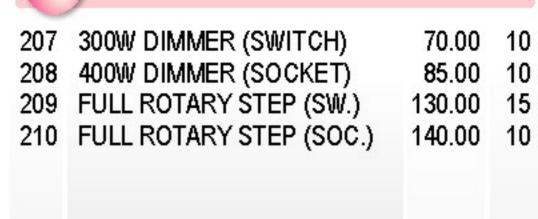
	ISOLATORS		
178	40A. ISOLATOR DP	178.00	6
179	63A. ISOLATOR DP	199.00	6
180	40A. ISOLATOR FP	398.00	3
181	63A. ISOLATOR FP	450.00	3
182	100A. ISOLATOR FP	725.00	3


183	6-32A. MCB SP (Screw Type)	106.00	12
	6-32A. MCB DP (Screw Type)	250.00	6
	20-40A CHANGE OVER DP	365.00	4
186	20-40A CHANGE OVER FP	730.00	2

6	MAGNETIC/R	CCB (30/100/300 MA)
187	25A. DP	1296.00
188	40A. DP	1450.00
189	63A. DP	1800.00
190	25A. FP	1720.00
191	40A. FP	1850.00
192	63A. FP	2130.00
193	100A.FP	3225.00



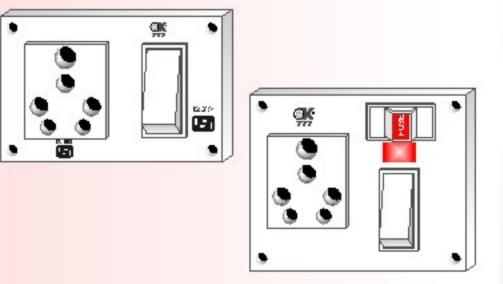






	The same of			
)	211	16A. 1-WAY SWITCH	45.00	10
	212	16A. 2-WAY SWITCH	53.00	10
	213	16A. SWITCH WITH IND.	45.00	10
•	214	6&16A. MULTI		
		SOCKET	52.00	10

16A. SWITCH & SOCKET



86	215	SWITCH SOCKET COMBINED	(5)	93.00	5
	216	SWITCH SOCKET COMBINED (WITH BOX)	(57)	121.00	5
	217	JINTONE		114.00	5
	218	5-IN-ONE (WITH BOX)		162.00	5

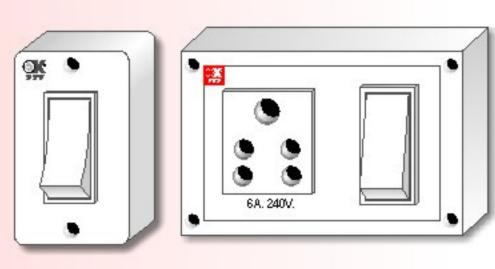
6&16A. COMBINED & 5-IN-ONE

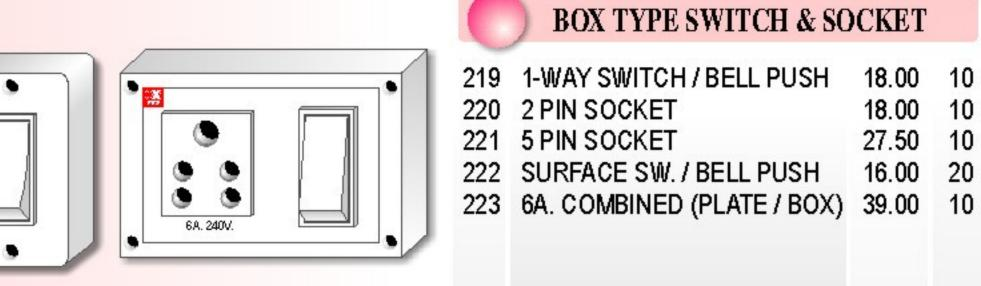
18.00 10

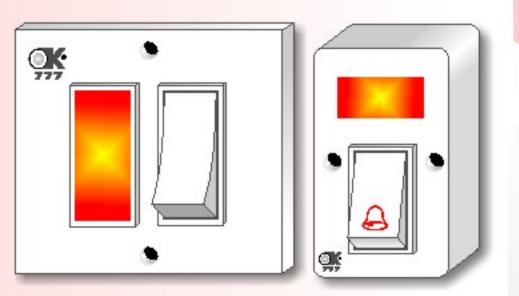
18.00 10

27.50 10

16.00 20







	SWITCH & BELL PUSH		
224	6A. SWITCH WITH INDICATOR (PLATE TYPE)	31.50	10
225	6A. BELL PUŚH WITH IND. (BOX TYPE)	31.50	15



Modular





IS:3854

IS:3854

IS:3854

IS:3854

IS:1293

MODULE RATE PKG.

23.50

33.50

29.00 20

33.50 20

46.50 20

30.00

43.00

34.00

42.00

52.00 20

39.00 20

54.00 20

44.00 20

52.00 20

62.00 20

56.00

59.00

64.00

30.00

44.00

67.00

78.00 10

6.50 120

34.00 20

45.00 20

20

35.00

65.00

120.00

140.00

190.00

230.00 10

78.00

110.00

230.00

106.00

2 250.00

100.00 20

20

64.00 10

2

10

20

20

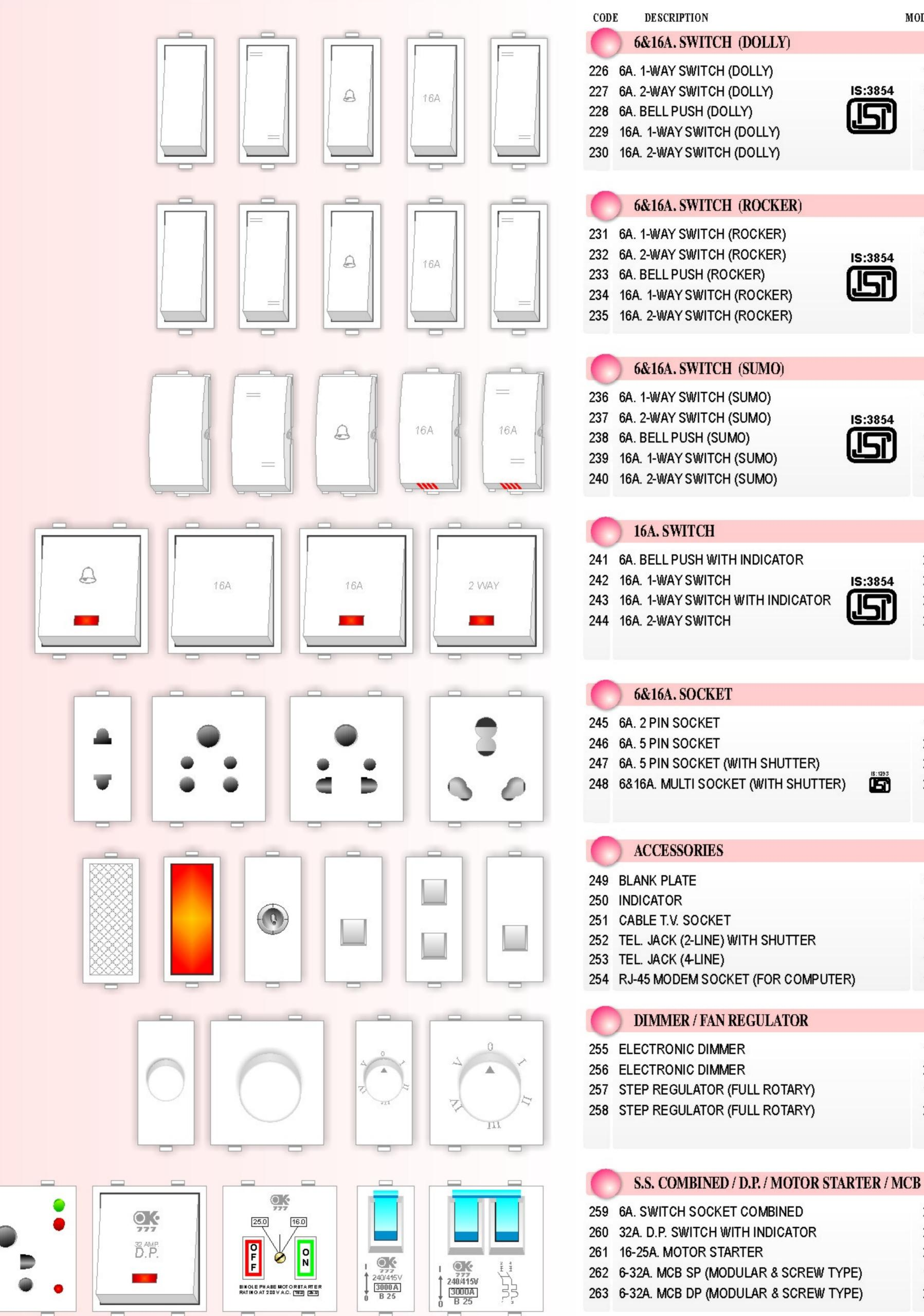
20

20

20

20

SWITCHES & ACCESSORIES

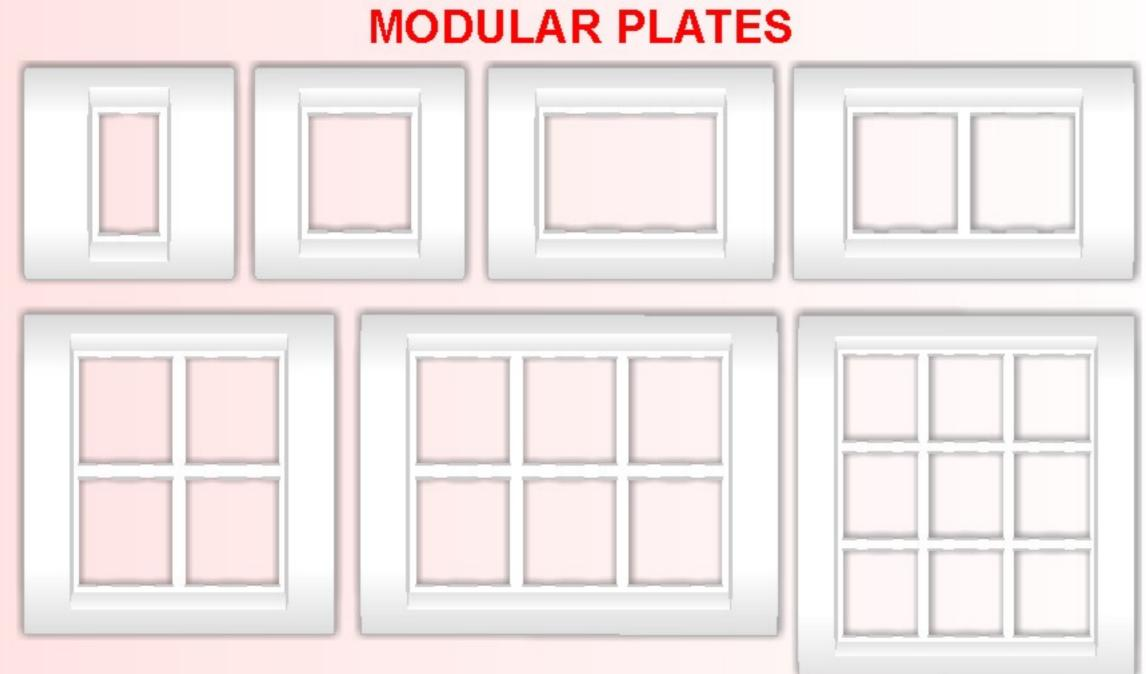





Perry Modular

SWITCHES & ACCESSORIES






PLATES FOR CONVENTIONAL & WOODEN BOXES



MODULAR GANG BOX



MCB DISTRIBUTION BOX







COD	E DESCRIPTION	SIZE	RATE	PKG.
	MODULAR PLATE			
	4	AIR (AII	45.00	4.0
264	1-MODULE PLATE	3"X3"	45.00	10
265	2-MODULE PLATE	3"X3"	45.00	10
266	3-MODULE PLATE	4"X3"	53.00	10
267	4-MODULE PLATE	5"X3"	64.00	10
268	6-MODULE PLATE	8"X3"	84.00	10
269	8-MODULE PLATE (HOR.)	9"X3"	101.00	10
270	8-MODULE PLATE	5"X5"	101.00	10
271	12-MODULE PLATE	6"X8"	140.00	5
272	18-MODULE PLATE	9"X8"	166.00	5

	CONVENTIONAL PLATE	CONVENTIONAL BOX S IZE	CONVENTIONAL PLATE SEE	RATE PERPC.	PKG.
273	1-MODULE PLATE	4"X4"	5"X5"	37.00	10
274	2-MODULE PLATE	4"X4"	5"X5"	37.00	10
275	3-MODULE PLATE	4"X4"	5"X5"	37.00	10
276	4-MODULE PLATE	5"X4"	6"X5"	46.50	10
277	6-MODULE PLATE	7"X4"	8"\(\chi5"\)	63.00	10
278	8-MODULE PLATE (HOR.)	9"X4"	10.5"X5.75"	81.00	10
279	8-MODULE PLATE	6"X6"	7"X7"	81.00	10
280	10-MODULE PLATE	12"X4"	13"X5"	103.00	10
281	12-MODULE PLATE (HOR.)	8"X6"	9"X7"	103.00	10
282	12-MODULE PLATE	6"X8"	7"X9"	103.00	10
283	18-MODULE PLATE (HOR.)	10"X8"	11"X9"	148.00	10
284	18-MODULE PLATE (VERT.)	8"X10"	9"X11"	148.00	10
	CONVERT UREA FITTING TO MODULAR FITTING				

MODULAR GANG BOX

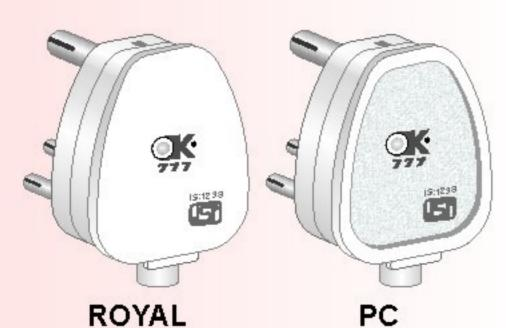
285	1-MODULE MODULAR GANG BOX	54.00	10	
286	2-MODULE MODULAR GANG BOX	54.00	10	
287	3-MODULE MODULAR GANG BOX	60.50	10	
288	4-MODULE MODULAR GANG BOX	68.50	10	
289	6-MODULE MODULAR GANG BOX	87.00	10	
290	8-MODULE MODULAR GANG BOX	107.50	10	
291	8-MODULE MODULAR GANG BOX (HOR.)	107.50	10	
292	12-MODULE MODULAR GANG BOX	134.50	10	

	MCB DISTRIBUTION BOX	BOOR	DOUBLE	
293	4 WAY MCB BOX	190.00	450.00	1
294	6 WAY MCB BOX	223.00	517.00	1
295	8 WAY MCB BOX	258.00	585.00	1
296	10 WAY MCB BOX	292.00	650.00	1
297	12 WAY MCB BOX	326.00	718.00	1
298	16 WAY MCB BOX	394.00	850.00	1
299	SINGLE POLE (ABS)	22.00		10
300	DOUBLE POLE (ABS)	22.00		10



WIDE RANGE OF PLUG TOP, HOLDER & MULTI PLUG **SWITCHES & ACCESSORIES**







CODE

6&16A.3 PIN PLUG TOP

DESCRIPTION

301 6A. 3 PIN TOP (ROYAL) 302 6A. 3 PIN TOP (Poly.) 16A. 3 PIN TOP (ROYAL) 304 16A. 3 PIN TOP (Poly.)



RATE PKG.






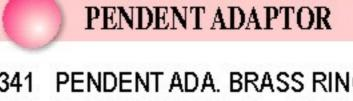
CODE

RATE PKG. DESCRIPTION PENDENT HOLDER

336 PENDENT HOL. BRASS RING 11.80 12 337 PENDENT HOLDER (GOLD) 11.30 20 338 PENDENT HOLDER (HELLO) 12.40 15 339 PENDENT HOLDER (UREA) 14.50 15 340 PENDENT HOLDER (PC) 15.80 15





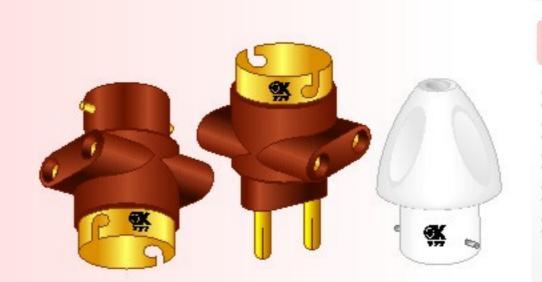


PENDENT ADA. BRASS RING 12.60 12 342 PENDENT ADAPTOR (GOLD) 12.10 PENDENT ADAPTOR (HELLO) 13.20 344 PENDENT ADAPTOR (UREA) 15.30 345 PENDENT ADAPTOR (PC) 15.80 15



2 PIN TOP

309 2 PINTOP (UREA) 7.70 30 310 2 PIN TOP (Unbreakable) 8.10 30 311 2 PIN TOP (HELLO) 3 PARTS 9.20 20



PARALLEL / 2 PIN / SINGLE ADAPTOR

346 PARALLEL ADAPTOR (HELLO) 12.20 20 347 PARALLEL ADAPTOR (UREA) 13.30 20 348 2 PIN ADAPTOR (HELLO) 16.80 20 349 2 PIN ADAPTOR (UREA) 18.00 20 350 SINGLE ADAPTOR 10.10 30



HELLO

2 PIN TOP

312 2 PIN TOP (Poly Carbonate) 10.60 20 20 313 2 PIN TOP (PERRY) 10.90 314 2 PIN TOP (MAESTRO) 10.90 20 8.50 20 315 2 PIN TOP (DYNA) 316 2 PIN TOP HI-FI 8.50



ANGLE HOLDER

LAMP HOLDER

20.30 20.30 352 BATTEN HOLDER 20 20.30 20 353 ANGLE HOL. (MAESTRO) 20.30 20 354 BATTEN HOL. (MAESTRO)



UNBREAKABLE

UREA

MALE FEMALE

317 MALE FEMALE(UREA) 15.40 30 318 MALE FEMALE(Unbreakable) 16.20 30 MALE FEMALE(HELLO)3Parts 18.40



FANCY

M.PLUG

WITH INDICATOR

ANGLE HOLDER



MAESTRO

C. ROSE PC


LAMP HOLDER FANCY / C. ROSE

355 ANGLE HOLDER (FANCY) 28.00 20 28.00 20 BATTEN HOLDER (FANCY) JUMBO BATTEN (PC) 24.30 20 16.80 20 CEILING ROSE (P.C)




MALE FEMALE

320 MALE FEMALE(Polycarbonate) 21.20 20 MALE FEMALE (PERRY) 21.80 20 MALE FEMALE (DYNA) 17.00 20 MALE FEMALE (HI-FI) 17.00



COLOURED



MULTI PLUG (UREA) 359 6A. 5 PIN M.PLUG

20.20 10 360 6A. 5 PIN M.PLUG + IND. 76.00 6A. 2X5 PIN MULTI PLUG 16.70 362 6A. 3X5 PIN MULTI PLUG 32.50 10 32.50 363 6A.5 PIN COLOURED M.PLUG 10 364 13A. CONVERSION PLUG 32.50 10

19.20

22.80

26.00

10

10

10

10

MULTI PLUG (PC)



6&16A. POR. SWITCH SOCKET

12 324 6A. TUM. 1-WAY SWITCH 30.00 12 36.00 325 6A. POR. 1-WAY SWITCH 326 6A. 3 PIN SOCKET 36.00 12 16A. SWITCH (RD./SQ.) 59.00 16A. 3 PIN SKT. (RD./SQ.) 59.00 12 16A. POR. SWITCH (SQ.) 79.00

69.00

12





2 P. M.P (PC)

MULTI PLUG

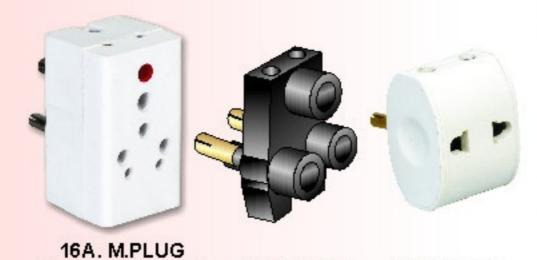
16A. 3 PIN MULTI PLUG+IND. 107.00 6X16A. MULTI PLUG 69.00 10 2 PIN MULTIPLUG 8.40 30 2X3 PIN MULTI PLUG 9.60 30 373 3 PIN MULTI PLUG 13.20 30



LINE TESTER

16A. 3 PIN SKT. (SQ)

331	GREEN	18.30	10
332	YELLOW	18.30	10
333	DOUBLE LIGHT	22.00	10
334	BIG TESTER	26.90	10
335	INDUSTRIAL TESTER	35.00	10




2X3 M.PLUG



WIDE RANGE OF FLEX BOXES & SPIKES **SWITCHES & ACCESSORIES**





CODE	DESCRIPTION	RATE	PKG.
	SPIKE-ABS		
074	07 /0 0DIN 0 0DIN N DI IIO	70.50	

-			
374	07 (3-2PIN., 3-3PIN) M. PLUG	76.50	12
375	031 (2-SW., 4-2 PIN, 2-3 PIN)	112.00	10
376	017 (1-SW., 4-3PIN)Iron+Black	131.00	20
377	020 (4SW., 43 PIN)Iron+Black	155.00	20
378	022 (6-SW., 6-3 PIN)Iron+Black	173.00	20
379	023 (1-SW., 6-3 PIN)Iron+Black	143.00	20



021 (4-SW., 4-3 PIN)	194.00	10	
9907 (1-SW., 5-3 PIN)Coloured	214.00	10	
025 (6-SW., 6-3 PIN)	290.00	10	
027 (6-SW., 6-3 PIN) Transient	320.00	10	
	9907 (1-SW., 5-3 PIN)Coloured 025 (6-SW., 6-3 PIN)	9907 (1-SW., 5-3 PIN)Coloured 214.00 025 (6-SW., 6-3 PIN) 290.00	9907 (1-SW., 5-3 PIN)Coloured 214.00 10

(For 5-YARDS-Rs.68/- List Extra)



EXTENSION CORD

384	HD-13 (DELUXE)	132.00	10	
	HD-14 EX. CORD	138.00	10	
386	HD-15 (With Handle)	144.00	10	
	HD-13 (DELUXE-7 YDS)	160.00	10	
	HD-14-7 YDS	166.00	10	
389	HD-15 (With Handle) 7 YDS	172.00	10	
	·			



EXTENSION CORD

390	CLASSIC	154.00	10	
391	SLEEK	185.00	10	
392	CUTE	185.00	10	
393	DYNA (With Handle)	196.00	10	
	ACURÀ (W. Handle) Double Col.	212.00	10	

EXTENSION CORD LONG WIRE

BOSS (Available With 3 Pin Top 228.00 10 HI-FI at Rs. 9/- List Extra) 254.00 10

VENTA (3 CORE) 265.00 ACURA (W.Handle)Double Col. 260.00

250.00 10

265.00 10

460.00 05



HD-14

CUTE DYNA / VENTA



ACUR!

	3
A	HI-FI

POL, ELECTRONIC CHOKE & FIT.

16AMP. KING

VENTA (With Handle)

Towns.			
401	CHOKE POLYSTER	129.00	50
402	POLYSTER FITTING 40W	268.00	40
403	ELECTRONIC FITTING 40W	315.00	40
404	SLIM PLUS FITTING36W	315.00	40
405	SLEEK&SLEEK MIROLTA36W	410.00	20



SLIM SLEEK ALLU.

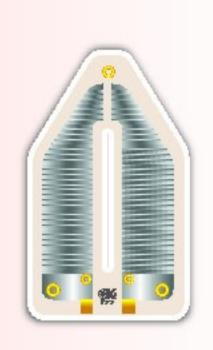
TUBE HOLDER / STARTER & CHOKE

406	TUBE HOLDER	8.40	48	
407	TUBE STARTER	5.70	24	
408	ELECTRONIC CHOKE	148.00	10	
409	ELECTRONIC CHOKE SLIM	158.00	10	
410	ELEC. CHOKE HELLO	192.00	10	
411	ELEC. CHOKE SLIM HELLO	202.00	10	



FOOTLIGHT/ROUND SHEET/H.PIN

412	FOOT LIGHT COVER	28.00	12
413	ROUND SHEET PVC	3.40	100
414	HEATER PIN	6.70	24











GUN TYPE TIP-TOP



DESCRIPTION RATE PKG. CODE PRESS ELEMENT 415 450 WATTS 9.00 416 600 WATTS 11.00 417 750 WATTS 13.50 418 750 WATTS SUPREME 14.25



MASTER PACKING IN BAG - 120 PCS.

	REVERSING / L.T. SWITC	H	
422	16A. REV. SWITCH	275.00	
423	16A. REV.SWITCH(STEEL HANDLE)	290.00	
424	25A. D.P. REV.SWITCH	530.00	
425	25A. REV. SWITCH	660.00	
426	25A. REV. SWITCH (CHANGEOVER) (Without Body Only Kit RS.60/- List Less)	685.00	


	KIT KAT FUSE (POR. BASE)			
427	16A. 250 VOLTS	26.00 180		
428	32A. 250 VOLTS	41.00 120		
429	32A. 415 VOLTS	76.00 60		
430	63A. 415 VOLTS	122.00 45		
431	100A. 415 VOLTS	450.00 12		
432	200A. 415 VOLTS	790.00 9		

E	DOOR BELL		
433	DING DONG	137.00	10
434	BULBUL (PARROT)	120.00	10
435	MULTI TÜNE/VOCAL	137.00	10
436	REMOTE BELL	440.00	1

IRON CONNECTOR **GUN TYPE CONNECTOR** 15.00

33.00

438 TIP-TOP CONNECTOR(UREA)



	MULTI STRAND WIRE	(E7)	
444	6.0 MM	5670/-	1
445	10.0 MM	9600/-	1
446	16.0 MM	15850/-	1



SWITCHES & ACCESSORIES

TERMS & CONDITIONS:

- This cancels all our previous price list.
- Price are subject to change without prior notice.
- All applicable excise & taxes are extra.
- All price are F.O.R. Factory Go-down Delhi.
- All items will be supplied in standard packing only.
- All disputes subjects to Delhi Jurisdiction.



for any queries mail at : aei_kkb@yahoo.in amitbansal28@yahoo.co.in Dealers